



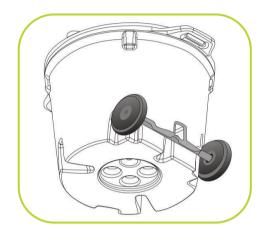
With larger capacity chambers & innovative features. This model is certified to Australian & New Zealand Standard 1546.

Australian Designed and Assembled

## Australian Standard Australian Au

## **Unique Features**

## A. Detachable Wheels for ease of movement

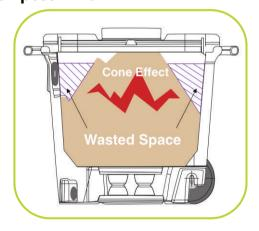


## **B. Twin Wall Chamber Construction**

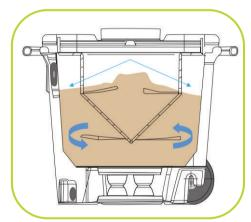
Minimizes temperature fluctuations



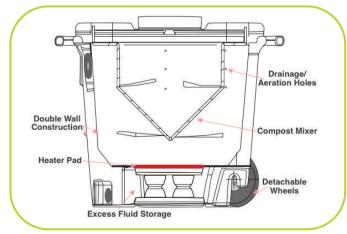
**C. Compost Mixer** accelerates the composting process & increases the useable space.







**D. Heater Pad\*** specially designed for cooler climates



The option to purchase a model with a Heater pad in the bottom of the chamber for improved composting conditions during cold winter months.

- Powering the heater pad can be achieved both on or off grid
- Reducing power consumption

\*Sold separately

